

2024 JUPER LIG& FALL REFERE PRE-JEASON MEETING

Zoom Meeting





All attendees:

Will have their microphones muted This will help eliminate background noise

Opportunities for questions and comments: Raise your Hand Chat or Q&A

Lost connection:

Log back in or wait a few minutes and Zoom will reconnect







POINTS OF EMPHASIS

- Reading and responding to assignments and emails
- Need your support with assignments very important
- Professionalism at each game
- Being timely on entering detailed game reports





CONTACT INFORMATION

THE JUPER LIGA

Director of Referee Program Ed Martins <u>emartins@superliga.com</u> 401-241-1763 **RI State Referee Committee** State Youth Referee Admin. Mark Ferreira <u>syra@risrc.us</u> 401-316-4820



SAFETY FIRST

PLAYERS WEATHER JAFETY How to deal Player safety is with inclement utmost weather 04 01 importance conditions 02 03 ΦΓ **FIELD** Make sure the GOYI field is safe to Ensure that goals play the game are properly anchored



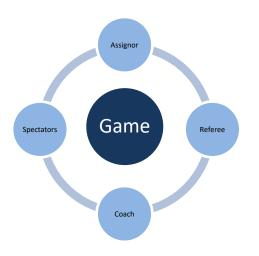
WORKING TOGETHER

Assignor

- Certified Refs
- ✓ Assign games
- ✓ Right crew
- ✓ Recruitment

Spectators

- Positive cheering
- ✓ Encouragement
- ✓ No threats
- ✓ No abusive language



Referee

- ✓ Player's safety
- ✓ Certified
- Qualified
- ✓ Applies Laws

Coach

- ✓ Game Report
- ✓ Conduct
- ✓ Manage Players
- ✓ Support with unruly spectators



2024 FALL JUPER



4/06/24 Week 1

LIGA

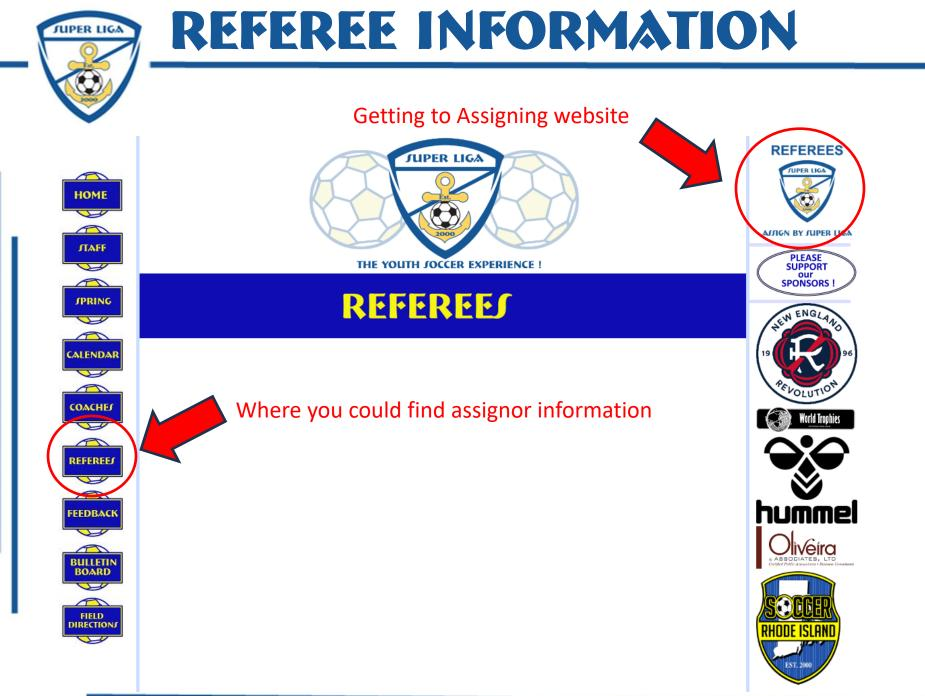
- 4/13/24 Week 2
- 4/20/24 Week 3
- 4/24/24 Competitive Directors' Zoom Meeting
- 4/27/24 Week 4
- 5/04/24 Week 5
- 5/11/24 Week 6
- 5/12/24 Mother's Day
- 5/18/24 Week 7 (last weekend for 19U games)
- 5/25/24 Memorial Day Weekend No Games
- 5/27/24 19U Semi Finals
- 6/01/23 19U Finals
- 6/1 & 6/2 SRI Festival
- 6/1/24 Week 8 (last weekend for 11U-16U games)
- 6/8 & 6/9 SRI Cup
- 6/08/24 Week 8 (last weekend for 7U-10U games)
- 6/15/24 Father's Day
- 6/22/24 11U-16U Finals



REFEREE AND ASSIGNOR COMMUNICATION

Communication with Assignor / How to get games

- ✓ Get to know your assignor
- Using Assign By Super Liga (ABSL)
- Checking open games
- If you have not received a game by week 2 email your assignor





Goal differential policy does not apply to the 7U & 8U age groups

Age Groups: 9U-17U

When leading team has a goal differential of 6+ the opponent can add players: Example: Team A: 6 – Team B: 0 (Team B adds 1 player) Example: Team A: 7 – Team B: 0 (Team B adds 1 additional player) Example: Team A: 8 – Team B: 0 (Team B adds 1 additional player) Note: Maximum of 3 players can be added in game

If Team B reduces the score by a goal they must remove a player Note: less than 6 goals teams are playing even players

Referee responsibilities:

<u>Up until the conclusion of the game both coaches can agree to opt out of the Goal</u> <u>Differential Policy.</u>

<u>If this happens, the referee notes this in the game report, signed by both coaches.</u>











AL RICCI

<u>South</u>

Chariho, Jamestown, Narragansett, OSNK United, South County, Westerly

KATHY SOUZA

<u>East</u>

Barrington, Bristol, E.P., Middletown, Portsmouth, Seekonk, Tiverton, Warren

KATHY SOUZA

Central

CLCF, Coventry, EG, EWG, Providence Sharks FC, WFF, WW

• KATHY SOUZA

<u>North</u>

BGYSA, Central Falls, Cumberland, Lincoln, Mach 1, NECONN, NS, Pawtucket, Smithfield

JUPER LIGA Association/Club Assignors can be found on the **JUPER LIGA** website, www.thesuperliga.com , click on "Referee" ball.



State Referee Committee

JUAN MONTALVAN

State Referee Administrator and Chairman (SRA)

MARK FERREIRA

State Youth Referee Administrator (SYRA)

MARK OLIVER

State Director of Instruction (SDI)

AL RICCI

State Assigning Coordinator (SAC)

FREDDY SILVA

Treasurer

TAHA NASSER

Assistant Mentorship Director

DEVIN MILLER

Academy Director

ERIN POLSELLI

Member At Large

State Referee Committee website: www.risrc.us





General Responsibilities

Referees are independent contractors that work for the league

THE JUPER LIGA

- ✓ Scheduling league games
- Managing game dates & time
- League Policies and Procedures
- ✓ Manages ABSL
- ✓ Answers league questions

State Referee Committee

- Verifying and processing registration records
- ✓ Recruiting and retaining
- ✓ Distributing Referee badges
- Provide clarification & interpretation of the Laws
- ✓ Referee Abuse



- ✓ Early arrival
- ✓ Introduce yourself to both team coaches



- ✓ Three teams need to work together
 - Referee, home and visiting team
 - Three teams should be in different colors
- ✓ Professional appearance
- Checking coaches and player passes
- Consistent interpretation of laws
- ✓ Know the modified rules & policies
- Pre-game with Assistant Referees

JUPER LIGA

SPORTSMANSHIP CARD

Sportsmanship card must be read to all players, coaches and spectators prior to the start of each game on the spectators' side of the field



The JUPER LIGA Sportsmanship Card

The Super Liga's philosophy is to provide a fun filled and safe environment to create the "Youth Soccer Experience".

We encourage coaches, players, referees, and spectators to respect each other and the game by creating a positive and enthusiastic environment. Poor sportsmanship will not be tolerated.

It is the referee's discretion to terminate the game if any threatening statements are made or for anyone entering the field of play without permission.

> Let's make this a true Youth Soccer Experience for all. PLAY FAIR !! PLAY WELL !!



SUPER LIGA RULES & HANDOOES

- Referees are required to understand all Super Liga rules and policies
- Download or print from <u>ww.thesuperliga.com</u> located on the referee section



THE RHODE IJLAND YOUTH JUPER LIGA. LLC

The Youth Soccer Experience

RULES AND POLICIES FOR COACHES AND REFEREES

www.thesuperliga.com





Referee	HOME	GAME DAY RESPONSIBILITIES	AWAY
	\checkmark	Game Report	
	\checkmark	Game Day Roster (2 copies)	\checkmark
	\checkmark	1/2 of Referee Fees	\checkmark
	\checkmark	Player /Coaches Passes	\checkmark
✓	\checkmark	Goal & Field Condition	
\checkmark		Return Passes	









GAME DAY ROSTER

- 2 game day rosters from each team.
- Jersey Numbers must be on the game day roster.
- "Club Pass" Players must be written on the game day roster by the coach, prior to the start of the game.

Ę			arwick Fire	Rhode Island Fighters SC 16U-BYRD			PRODE SLAND
\bigwedge	clation: RI Season: ivision: lumber: 174699						Age: U16 Gender: Female Level: Competitive Color:
Role	Name	Reg#		Phone		Ema	ail/UserID
/Coach	Byrd, Doyle	258775	258775		4015230026		ebyrd@gmail.com
Coach	Mota, Antonio	149189	1491895				mota99@gmail.com
Coach	Coach Cambio, Courtney		967234		4017145454		tneycambio@gmail.com
/	Name Jers	ey Reg#	State	DOB	m/f	Status	Assignment/Approved Date
/1	Adams, Madison	112793	RI	04/2007	F	Р	02/22/22 / 02/23/22
2	Blanco, Oriana	1128525	RI	10/2008	F	Р	02/22/22 / 02/23/22
2 3 4 /5	Cambio, Isabella	67510	RI	01/2007	F	P	02/22/22 / 02/23/22
4	Ficher, Ava	5591030	RI	12/2007	F	Р	02/22/22 / 02/23/22
15 9	Guyon, Lily 1.	1206458	RI	04/2006	F	Р	03/07/22 / 03/08/22
16 3	Hogan, Sloan	178069	RI	02/2007	F	Р	02/22/22 / 02/23/22
7	lang, Haley	744481	RI	02/2007	F	S	02/22/22 / 02/23/22
8	leddy, lorelai	181036	RI	06/2007	F	Р	02/22/22 / 02/23/22
9	Marrocco, Ava	946998	RI	01/2007	F	Р	02/22/22 / 02/23/22
10	Monteiro-Lopes, Bianca	92984	RI	05/2007	F	Р	02/22/22 / 02/23/22
11	Moore, Jadyn	209934	RI	10/2007	F	Р	02/22/22 / 02/23/22
/12	Mota, Katrina	1146529	RI	01/2006	F	Р	02/22/22 / 02/23/22
/13	Mota, Gabriela	197914	RI	05/2008	F	Р	02/22/22 / 02/23/22
/14	Pereira, Alanna	184863	RI	04/2007	F	Р	02/22/22 / 02/23/22
/15	Quezada, Kiara	1013255	RI	09/2008	F	Р	02/22/22 / 02/23/22
/16	Rattigan, Emma	124364	RI	06/2009	F	S	03/07/22 / 03/08/22
17	Tzalam, Michelle	751958	RI	04/2007	F	Р	02/22/22 / 02/23/22
18	Vega, Shinyu	991386	RI	11/2007	F	P	02/22/22 / 02/23/22



GAME REPORT

- I provided by home team
- Important Areas that need to be completed by the home team coach
 - Game Number
 - Date
 - Age Group
 - Home Team
 - Visiting Team

THE REPORT OF			LIGA	Team (Color)	Player's #		
G	AME RE	PORT		$\frac{2.}{3.}$			
Game #	Date /	Age / Division	Time	<u>4.</u> 5.			
ном	1E	VISI	TOR		ONS - (Red		ls)
				Team (Color) Player's #	Re	eason
Uniform Co	lor	Unifor	m Color	$\frac{1}{2}$.			
Final Sco	re	Final	Score	<u>3.</u> 4.			
				-			
Goal Score (Uniform Number a	rs nd Time }	Goal S (Uniform Num)	corers ber and Time)	CORNER FLAG	S Good	Short	None
				GOAL POSTS	Good	Fair	Poor
				NETS	Good	Fair	Poor
				LINES	Good	Fair	Poor
				FIELD	Good	Fair	Poor
				COACHES' BOX	Good	Fair	Poor
				(Please Circ	le the appropriate c	ondition)	
(OFFIC	IALS		Super Liga Te HOMI			
REF							Ì
AR1				Please rate each tea	am on a sclae of	0 (worst	t) - 5 (b
AR2				Super Liga Sj HOMI		luatio ITOF	
Home							Î
Coach				Please rate each team's		of 0 /wor	(rt) 2/h
Visitor Coach					MMENTS / F		, ,
Check	off the fo	llowing					
HOME Tea	m Game	Day Roste	er 🗌				
		Day Roste					

MUST BE ENTERED in ABSL on GAME DAY (CENTER REFEREE)

LAYER AND COACHES PASSES

- Every Player and Coach must have a current USYS Pass
- The passes can be a printed, laminated or virtual on any mobile device



NO PASS = NO PLAY and\or NO COACH









- 7U 12U games > Local Association/Club Assignor
- 13U 17U games > **JUPER LIGA** Regional Assignors

All **SUPER LIGA** games will be assigned on-line using the **ASSIGN BY SUPER LIGA** system

- Referees will receive an e-mail and text message informing them of game assignments
- Each referee must go onto the Assign By Super Liga system to accept or decline games

SUPER LIGA Association/Club Assignors can be found on the Super Liga website, www.thesuperliga.com , click on "Referee" ball



LOGIN INFORMATION FOR ABSL



Will be Emailed – September 1st

Assignments will start shortly after September 1st



REFEREE GAME ASSIGNMENTS



FLASH NEWS

2024 Fall Super Liga Coaches and Referees Pre-Tournament Zoom Meetings

Registration Zoom links for the COACHES Pre-tournament meetings can be found on the COACHES page.

Registration Zoom links for the REFEREES Pre-tournament meetings can be found on the REFEREE page.





Playing Format

 7U-8U 4v4 No GK Max Roster 8 players
9U-10U 7v7 with GK / Buildout Line Max Roster 14 players
11U-12U 9v9 Max Roster 16 Players
13U-17U 11v11 Player pool of 22 players, 18 players per game



2024 Fall **JUPER LIGA** Referee Fees

AGE	Referee	AR	Fee/Team	Single Referee		Fee/Team	
8U	\$ 22.00	-	\$ 11.00	-			-
9-10U	\$ 30.00	\$ 18.00	\$ 33.00	\$	40.00	\$	20.00
11-12U	\$ 36.00	\$ 22.00	\$ 40.00	\$	48.00	\$	24.00
13-14U	\$ 44.00	\$ 26.00	\$ 48.00	\$	50.00	\$	25.00
15-16U	\$ 50.00	\$ 30.00	\$ 55.00	\$	60.00	\$	30.00
17-19U	\$ 60.00	\$ 34.00	\$ 64.00	\$	70.00	\$	35.00









HEAD TRAUMA POLICY



Referee stops game due to player(s) head trauma



Player must be removed from the game and not allowed to return



Referee must indicate incident on game report

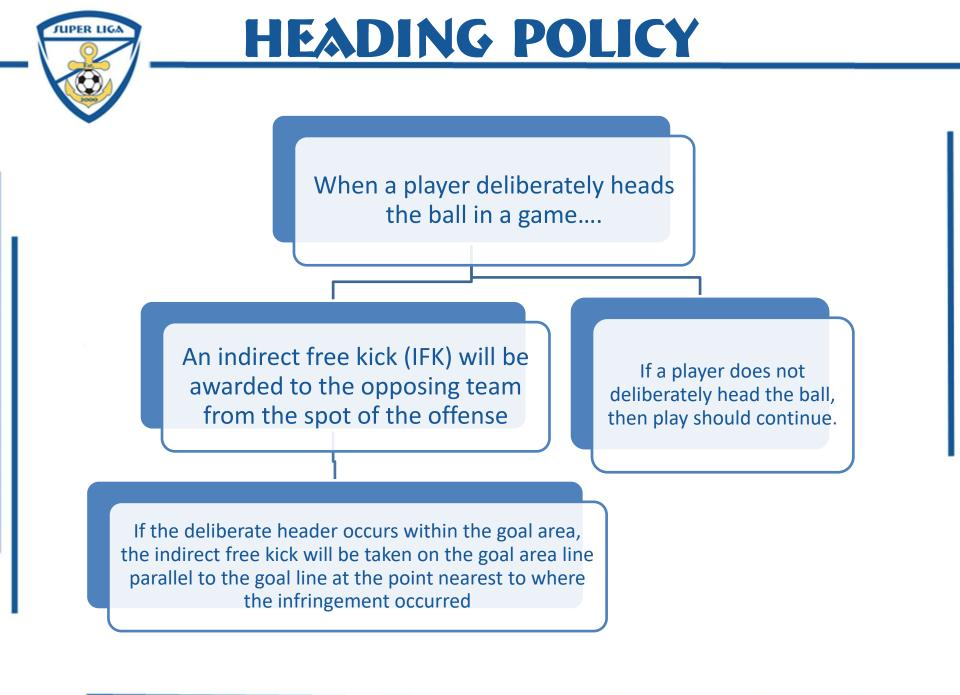




HEADING POLICY

All players 10 years old and younger, shall not engage in heading in practice/training or in games. (11U > 7U)







- Super Liga and/or the Referee are the ONLY ones who can cancel a game.
- If games are postponed due to weather an announcement will be made typically 2½ hours before game time.



www.thesuperliga.com

ABSL



LIGHTNING POLICY



- Coaches and Referees need to communicate prior to start of game when weather is suspect
- If lightning is observed by any referee or coach the referee will stop the game immediately
- Referee must wait 20 Minutes between observing lightning before the game can resume

Maximum 40-minute delay before terminating game

JUPER LIGA

REFEREE PAYMENT

PROCESS

	Collect Game Fee	Team No Show	Volunteer In Uniform	Volunteer No Uniform	Submit Forfeiture Form	Weather Conditions	Disciplinary
GAME PLAYED	Yes		Pay Volunteer As AR/Referee	Return Referee Fees			
GAME NOT PLAYED	No	Check in Team	_	_	Yes		_
GAME TERMINATED	_					1st half = $\frac{1}{2}$ fee 2nd half = full fee	full fee & Note on Game Report

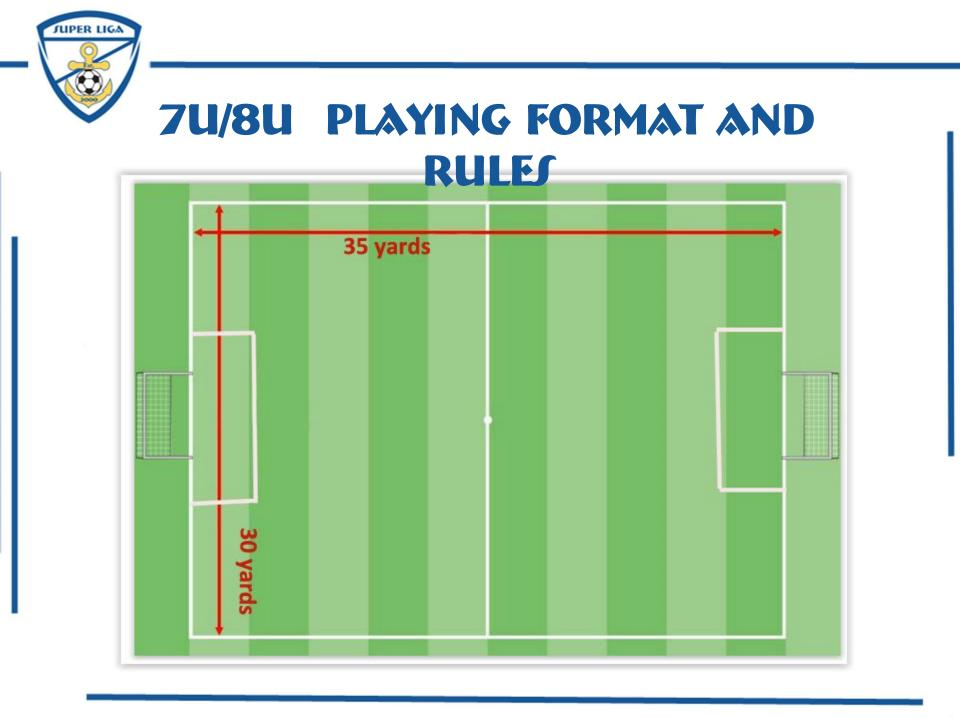


- Email
- Super Liga Website
- Protocol > Assignor/Coordinator











7U/8U 4V4

LAW-OREFRED

Field	Size (Yards)	Markings	Size (Yards)
Length	35	Center Circle	5
Width	30	Penalty Box Width	11
Goal	4 X 9	Goal Box depth	5

LAW 2 - THE BALL

Ball Size	3
-----------	---

LAW 3 - THE PLAYERS

Players	Number	
Field	4 Max (no goal keeper)	
Field	3 Min	
Substitutions are made " on the fly"		



7U/8U 4 V 4 LAW 5 - THE REFERENT

• One Referee per game: Referee Fee = \$22 (\$11/team)

LAW 6 - ASSISTANT REFEREE

• None required

LAW 7 - DURATION OF THE MATCH

• 4 Quarters – 12 minutes each

LAW 8 - THE START AND RESTART OF PLAY

• Restart after a goal: From the center circle.

LAW 10 - THE METHOD OF JCORING

• Conform to FIFA rules



7U/8U 4V4 FORM&T

• There will be no offsides in the 8U age group

LAW 12 - FOULS & MISCONDUCTS

- Conform with FIFA with the following modifications...
- All fouls will be INDIRECT FREE KICKS
- opponent 5 yards away
- Fouls inside the goal box will result in ball being placed 5 yards outside the goal box (this allows opponent to establish a wall)
- The referee shall explain all infractions to the offending players

LAW 13 - FREE KICKS

- All FREE KICKS will be INDIRECT
- opponent must be 5 yards away from the ball

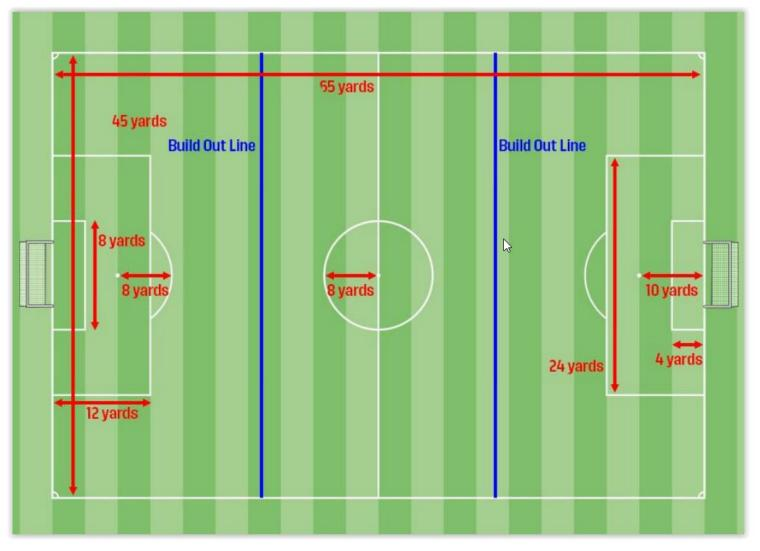






90-100 PLAYING FORMAT AND RULES

JUPER LIGA



90-100 PLAYING FORMAT AND RULES BUILD OUT LINES

- The opposing team must also move behind the build out line during a goal kick until the ball is put into play
- Punts and drop kicks are not allowed by the goalkeeper
- If a goalkeeper punts or drop kicks the ball, an indirect free kick should be awarded to the opposing team from the spot of the offense
- If the punt or drop kick occurs within the goal area, the indirect free kick should be taken on the goal area line parallel to the goal line at the nearest point to where the infringement occurred

9U-10U PLAYING FORMAT AND RULES BUILD OUT LINES

- The build out line will also be used to denote where offside offenses can be called
- Players cannot be penalized for an offside offense between the halfway line and the build out line. Players can be penalized for an offside offense between the build out line and the goal line.
- Ideally, the goalkeeper will wait to put the ball into play once all opponents are past the build out line. However, the goalkeeper can put the ball into play sooner.



9U-10U PLAYING FORMAT AND RULES LAW 1 - THE FIELD

Field	Size (Yards)
Length	60
Width	40
Goal	6 X 18

LAW 2 - THE BALL

Ball Size

4

LAW 3 - THE PLAYERS

Players	Number
Field	7 Max (includes goalkeeper)
Field	5 Min



11U-12U PLAYING FORMAT AND RULES LAW 1 - THE FIELD

Field	Size (Yards)
Length	75
Width	50
Goal	7 X 21

LAW 2 - THE BALL

Ball Size	4
-----------	---

LAW 3 - THE PLAYERS

Players	Number
Field	9 Max (includes goalkeeper)
Field	6 Min



REFEREEING IS &

Being a referee co Bvith responsibilities

- As a referee, you are being paid and providing a professional service to the teams and the Super Liga League.
- You are expected to provide that service in a competent manner.

Laws Of The Game: Know the Laws of the Game and league modified rules. You should know all the rules of the game better than anyone else at the field.

Be Prepared: Have at least the minimum equipment; a whistle, a watch, red and yellow cards, referee's uniform, and something to write with and on.

Time Management: Allow yourself enough time to check the field, check in teams and communicate with your referee team.

Respect: Be friendly, with both teams. Don't be partial to one team as it can give the impression of favoritism.

Remain Calm: When you caution or eject, do not lose your temper,. Do not deliberately embarrass the player. Be polite but firm.

Pay Attention: You are there to watch all aspects of the field and game. Ignore criticism and adverse comments from the sidelines, unless they are threatening and/or not appropriate.

Teamwork: Referees control the entire game while the coaches are responsible for the behaviors of their spectators and players. If you have an unruly spectator, ask the coaches to address it. DO NOT address spectators directly.



KEY TAKEAWAYS

- Reading and responding to assignments and emails
- Need your support with assignments very important
- Professionalism at each game
- Being timely on entering detailed game reports



REFLECTIONS - WHAT'S NEXT

- Contact your assignor
- Review your Assign By Super Liga (ABSL) information
- Review the Super Liga Rules and Policies
- Make sure you have all the required referee gear
- How to get more games









RI Referee State Referee Committee







Committee Members

State Referee Administrator	Juan Montalvan	sra@risrc.us
State Youth Referee Administrator	Mark Ferreira	syra@risrc.us
State Director of Instruction	Mark Oliver	sdi@risrc.us
State Assigning Coordinator	Al Ricci	sac@risrc.us
Treasurer	Freddy Silva	treasurer@risrc.us
Mentorship Director	Taha Nasser	mentorship@risrc.us
Assistant Mentorship Director	Rory Neuner	<u>assistant-</u> mentor@risrc.us
Academy Director	Devin Miller	<u>academy-</u> director@risrc.us
Member At Large	Erin Polselli	<u>member-at-</u> large@risrc.us

Your Duties as a Referee and Assistant Referee




Know the Laws of the Game and Rules of Competition



Be Prepared For Every Game









Know the Laws of the Game

- Download the IFAB App WWW.THEIFAB.COM
 - Available on Apple and Android Devices
- Save the Rules of Competition onto your phone or print out a copy to carry with you.
 - Always know:
 - 1. How long the halves are.
 - 2. When a substitution cab be made.
 - 3. How many players should be on the field.
 - 4. Unique characteristics of the game (headers, breakout lines, punting, etc)





Watch as much soccer as you can!





Know the Laws of the Game

Take time to attend the Webinars and Continuous learning opportunities provided by the SRC and others

- March 20th Webinar Link on the RISRC.US Calendar and on Facebook. Topic is centered around questions about the Laws of the Game
- March 30th AGM In Person Opportunity to receive instruction and meet Ian McKay and members of the referee community (2 Sessions 9-12 &1-4)
- April 20th US Soccer's C.E.L.L Series Link will be posted by US Soccer a few weeks prior to the event



Follow us on Facebook & Instagram @OfficialRISRC





Be Prepared for Every Game

- Bring what you need to every game including extra whistles, pens/pencils, clothing, shoes, food, change, WATCH, etc.
- Stay fit and healthy. Know your limits. Some people can do 4 or 5 games in a day and do them well. Some cannot. Know what you can do realistically. Fitness is critical to success.
- Think about how you will respond to possible events. What will you do if a coach starts to shout about your calls? What about if parents become a problem? What are the actual words you may use to talk to a coach or player?







Be Professional in Appearance and Behavior

- <u>Wear your COMPLETE uniform</u> Check out https://teams.capellisport.com/REFRORU
- Be on time
- Be confident in your decisions. If the ball went out of bounds, point every time.
- Use your voice, your whistle, and your body language to let people know what is happening. Remember your mechanics
- Always speak respectfully about the game, players, coaches, fans, etc. You never know who is watching and listening.





Smile and Enjoy Yourself!















WHAT J ALLOWED BY REFEREE?

When does the coaches' behavior become irresponsible?

There is a continuum of reaction



When and how should the referee take action?

- Ask, Tell, Dismiss (potential to terminate the match)



LAWS OF THE GAME



OFFJDE



LAW 11 - OFFJDE

Position vs Activity

Offside position alone is not an infringement






LAW 11 - OFFIDE

Position vs Activity

Offside position alone is not an infringement







LAW 11 - OFFJDE

Position vs Activity

Offside position alone is not an infringement





LAW 11 - OFFIDE

Position vs Activity

Offside position alone is not an infringement







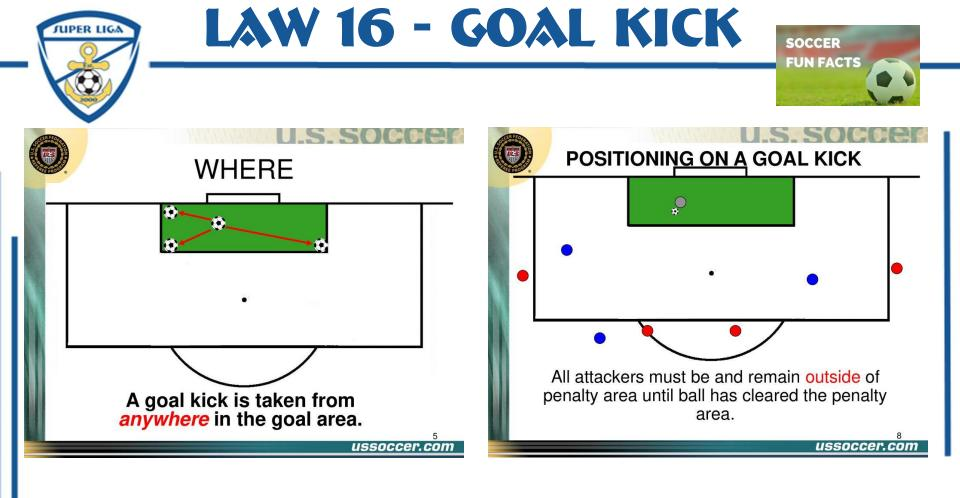
LAW 16- GOAL KICK

SOCCER

ussoccer.c

RESTART

- Ball is placed in the goal area
- Any defensive player may take kick
- Whole ball must leave the penalty area, into the field, on the first touch
- Attacker entering the PA cannot play or challenge for the ball until it is touched by another player
- If ball touched prior to leaving the penalty area
 - Retake the goal kick





MAJOR (PENAL) FOULS

Law 12 says:

A direct free kick is awarded to the opposing team if a player commits any of the following seven offenses in a manner considered by the referee to be *careless*, *reckless* or using *excessive force*:

DEFINITIONS:

Careless:

Player shows lack of attention or consideration toward opponent when challenging for the ball.

DEFINITIONS:

Reckless:

VS

When a player acts with disregard to the danger to, or consequences for, an opponent



DEFINITIONS:

Excessive Force:

When a player exceeds the necessary use of force and endangers the safety of an opponent



MAJOR (PENAL) FOULS

- 1. Kicks or attempts to kick an opponent
- 2. Trips or attempts to trip an opponent
- 3. Jumps at an opponent
- Strikes or attempts to strike an opponent
- 5. Charges dangerously an opponent

MAJOR (PENAL) FOULS

- 6. Pushes an opponent
- Tackles or challenges an opponent to gain possession of the ball, making contact with the opponent before touching the ball





SOCCER FUN FACTS

KICK-OFF

The team that wins the coin toss can now chose to take the kick-off OR choose a goal to attack

If that team chooses possession of the ball, the other team may choose which goal to attack